

A LEADING LIFE SCIENCE AND RESEARCH CAMPUS IN THE EAST BAY





Distinguished buildings for noble and Nobel scientists.

Emeryville • Berkeley • Richmond • Palo Alto • Marin warehamdevelopment.com







the largest life science and research clusters in the Bay Area is well known. Our research campuses brightest innovators because we as a company

Building our award-winning laboratory buildings our talented team of real estate development and property management professionals quickly and easily develop, redevelop, and upgrade our massive campus infrastructure to meet ongoing changes and needs of our amazing tenants and this great research cluster.

Our long-term commitment to the cities in which we build - to their schools, their artists, and to all the nonprofits that serve them — is also steadfast. We are eager to share it all with you at Wareham's Aquatic







OUR TENANTS ARE...

LEADING in the CRISPR FIELD transforming cell therapies.

Bridging the gaps between LAB AND FIELD-SCALE EXPERIMENTS.

> Designing microbes that **PRODUCE NITROGEN** for farmers.

CREATING ANIMAL-FREE DAIRY AND PROTEIN for a sustainable future.

MAKING THE FIRST CULTIVATED AND **DELICIOUS MEAT** directly from animal cells.

> **PROTECTING CALIFORNIANS,** their communities and the environment



ATTRACTING THE BEST AND THE BRIGHT ES

Tenants grow with Wareham and recruit from one of the most important science and tech ecosystems in the world including three nearby world-renowned universities - UC Berkeley, UC San Francisco, and Stanford University — and Lawrence Berkeley National Laboratory, the oldest federal lab in the U.S.















RODAN+FIELDS






warehamdevelopment.com



ADVANCED BIOFUELS AND BIOFRODUCTS PROCESS DEVELOPMENT UNIT	Δctivate	amyris
biospacific a biotechne brand	BRUKER	
CARMOT	Catalent	
CLI	Department of Toxic Substances Control	EUREKA
gritstone	JIBEI Joint BioEnergy Institute	
III Metagenomi	ပံ NOVARTIS	NUTCRACHER
Perfect Day	ΡΙΥΟΤ ΒΙΟ	Prellis Biologics
	Scientific Adventures for Girls	SQUISHY ROBOTICS
State California	≋ STERIS	ur.
Change and the state of the sta	UPSIDE Foods	Wild* Earth





Aquatic Park Research Campus Overview

- Massive campus infrastructure.
- 800,000 square feet in 16 buildings on this campus owned, developed, and managed by Wareham Development.
- Urban infill.
- History of successful public-private partnerships with the City of Berkeley since 1977.
- Recruiting and collaboration opportunities with US Berkeley, UC San Francisco, Stanford University, and Lawrence Berkeley National Laboratory.
- Abundant campus amenities, including highly-regarded school for early childhood education.
- Walking or biking distance to other Berkeley amenities.
- Adjacent housing.



warehamdevelopment.com





ABUNDANT CAMPUS AMENITIES

- Easy access from all major public transportation and freeways with plentiful campus parking and car-charging stations.
- Free Emery Go-Round and dedicated West Berkeley shuttles to and from BART.
- Amtrak Intermodal Transit Center for easy commutes between Sacramento and San Jose on Capitol Corridor Route.
- Bike parking, bike share, and bike repair stations.
- Popular restaurants: Mint Leaf and Bangkok By The Bay on campus, and quick walk to Berkeley Bowl West and its Café.
- Regular networking events with entire research cluster.

- Blocks from popular Fourth Street Shopping District and other West Berkeley dining, shopping, hospitality, and entertainment options.
- Campus Fitness Center onsite, and Berkeley Ironworks Touchstone Climbing, yoga studios, hiking and biking trails within blocks.
- Aquatic Park School for Early Childhood Education onsite.
- Speaker series in collaboration with all Wareham tenants.
- Lush organic gardens and pocket parks.
- Sculptures and art throughout the campus.







warehamdevelopment.com



WAREHAM DEVELOPMENT



Transportation Options at Wareham Campuses

Easy access to both Ashby BART via dedicated shuttle (westberkeleyshuttle.net) and MacArthur BART via the Emery Go-Round shuttle (emerygoround.com).

The Capitol Corridor Commuter train serving Sacramento and San Jose and Amtrak are accessible at the Emeryville station (1.1 miles) or the Berkeley station (1.4 miles).

Immediate proximity to I-80/I-580 and the Bay Bridge. Many bike and pedestrian paths and trails.








DRIVE TIMES

3 mins Wareham's EmeryStation Research Campus **4 mins** Fourth Street Shopping District **10 mins** Downtown Berkeley 10 mins Downtown Oakland **11 mins** UC Berkeley **12 mins** Lawrence Berkeley National Lab **18 mins** Downtown San Francisco 20 mins Oakland Airport 30 mins SFO 50 mins Downtown San Jose


FOURTH STREET SHOPPING DISTRICT P UC BERKELEY CAMPUS LAWRENCE BERKELEY P 60 6 NATIONAL LAB DWIGHT WAY 50 ASHBY AVE **AQUATIC PARK RESEARCH CAMPUS** BART Station e 0 KEY EMERYSTATION RESEARCH CAMPUS EMERY GO-ROUND TO MACARTHUR WEST BERKELEY SHUTTLE TO ASHBY P AC TRANSIT TO DT BERKELEY ZIPCAR LOCATIONS 24 BART Station P 580 🖄 to OAKLAND











BERKELEY, CA





Distinguished buildings for noble and Nobel scientists.

Emeryville • Berkeley • Richmond • Palo Alto • Marin warehamdevelopment.com